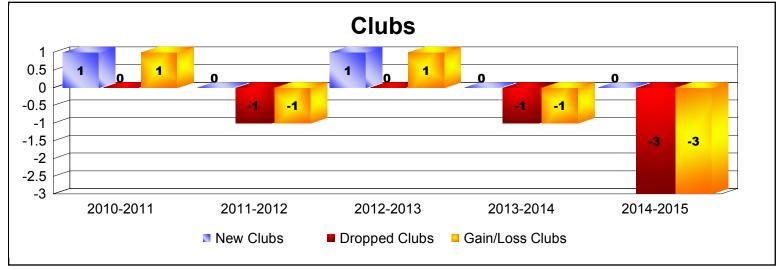
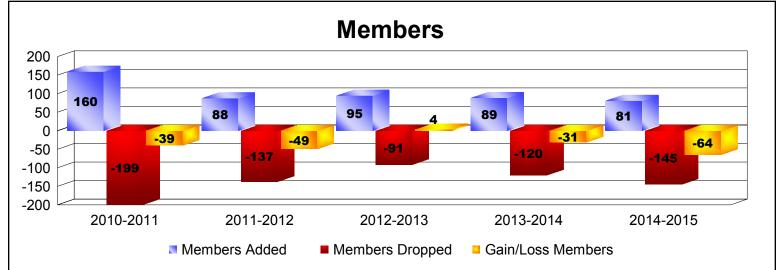
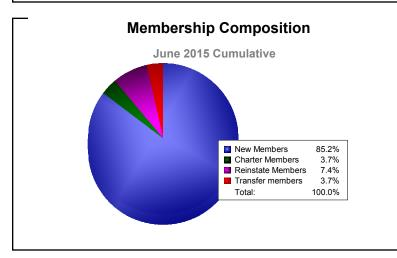
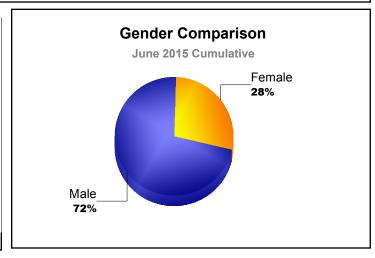
District 11 B1 As of June 2015 Cumulative

Year	New Clubs	Dropped Clubs	Gain/ Loss Clubs	New Members	Charter Members	Reinstate Members	Transfer Members	Total Member Added	Total Members Dropped	Gain/ Loss Members
2010-2011	1	0	1	122	26	6	6	160	-199	-39
2011-2012	0	-1	-1	82	0	2	4	88	-137	-49
2012-2013	1	0	1	64	23	1	7	95	-91	4
2013-2014	0	-1	-1	78	1	3	7	89	-120	-31
2014-2015	0	-3	-3	69	3	6	3	81	-145	-64
Average	0	-1	-1	83	11	4	5	103	-138	-36









MBR0065 Page 1 of 1 7/23/2015 9:11:53AM